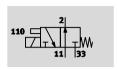
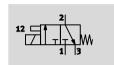
Directly actuated valves, 3/2-way solenoid valves Technical data



Function

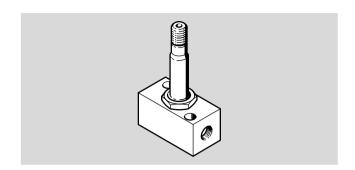




Flow rate 70 l/min 160 l/min

Temperature range −5 ... +40 °C





Operation with different pressures

Duty cycle

Up to an operating pressure of 5.5 bar, 100 % duty cycle is permissible; for the pressure range 5.5 ... 7 bar the value is reduced to 40 %.

Reverse operation

Reverse operation is not possible; the direction of flow cannot be reversed.

Vacuum operation

Vacuum operation is not possible.

General technical data						
Туре		MOCH-3-1/8	MCH-3-1/8			
Valve function		3/2, normally open, single solenoid	3/2, normally closed, single solenoid			
Design		Poppet valve with spring return	Poppet valve with spring return			
Sealing principle		Soft	Soft			
Reset method		Mechanical spring	Mechanical spring			
Actuation type		Electric	Electric			
Type of control		Direct	Direct			
Direction of flow		Non-reversible	Non-reversible			
Manual override		Detenting	Detenting			
Nominal width	[mm]	2.5	2.5			
Standard nominal flow rate	[l/min]	70	160			
Type of mounting		Via through-holes	Via through-holes			
Pneumatic port	1	G1/8	G1/8			
	2	G1/8	G1/8			
	3	G1/8	G1/8			
Note on materials		RoHS-compliant	RoHS-compliant			

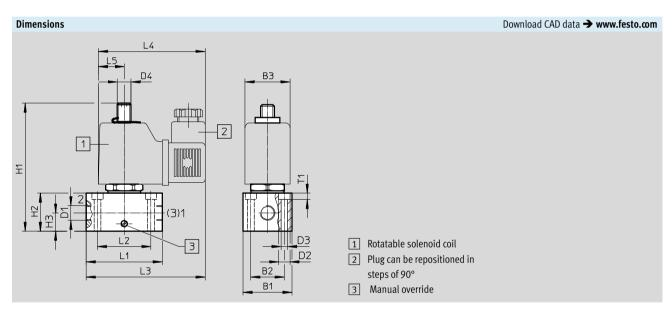
Operating and environmental conditions							
Operating medium		Compressed air to ISO 8573-1:2010 [7:4:4]					
Operating pressure	[bar]	0 +7					
Ambient temperature	[°C]	-5 +40					
Temperature of medium	[°C]	-10 +60					
Storage temperature	[°C]	-40 +100					
Certification		c CSA us (OL)					

Directly actuated valves, 3/2-way solenoid valves Technical data



Electrical data											
Direct voltage	Operating voltage	[V DC]	[V DC] 12 24		42	96	110	220	240		
	Power consumption	[W]	11.7	11	12	11	12.7	15	17.9		
AC voltage	Operating voltage	[V AC]	12	24	42	48	110	120	220	240	380
		[Hz]	50	50	50/60	50	50/60	60	50/60	50	50/60
	Pick-up power	[VA]	30								
	Holding capacity	[VA]	22								
Duty cycle		[%]	100								
Degree of protection to	EN 60529		IP65								

Response times and switching frequencies			
Switching time	On	[ms]	12
	Off	[ms]	13



Туре	B1	B2	B3	D1	D2Ø	D3Ø	D4	H1	H2	H3	L1	L2	L3	L4	L5	T1
MCH-3-1/8	32	22	29.5	G1/8	8	4.5	G1/8	83	25	12	50	35	78	70	17	4.7
MOCH-3-1/8	32	22	29.5	G1/8	8	4.5	G1/8	84	25	12	50	35	78	70	17	4.7

Ordering data									
		Part No.	Туре						
12	3/2-way solenoid valve, normally closed, single solenoid	2199	MCH-3-1/8						
110 2	3/2-way solenoid valve, normally open, single solenoid	2211	MOCH-3-1/8						